Morphological, Proximate and Sensory Analysis of the Developed Product Made by Coconut Residue after Extraction of Cold Pressed Coconut Oil

Tanya Pandey¹, Sunita Mishra^{2*}, K. Sharmila³

M.Sc. Student¹, Professor^{2*}, Assistant Professor³

^{1,2*}Department of Food and Nutrition, ³Department of Human Development and Family Studies,

Babasaheb Bhimrao Amdedkar University (A Central University), Vidya Vihar, Raibareli Road, Lucknow, U.P, 226025, India.

Corresponding Author: Sunita Mishra^{2*}

Abstract:- Cold pressed coconut oil is saturated fatty acid and contain medium chain triglycerides (MCT). After extraction of cold pressed coconut oil, to developed by-product from the residue (coconut flour or desiccated coconut) of coconut with flaxseed, peanut, bajara and oats. Flaxseeds rich in omega-3 fatty acid, oats have high in dietary fibre. In this research, there is a estimation of proximate analysis of the product like moisture, ash, protein, and fat. The research also include the morphological structure of the product through SEM, sensory evaluation through hedonic rating test of the product.

Keywords:- SEM and EDX, Sensory Analysis.

I. INTRODUCTION

Coconut (*Cocus nucifera*) belongs to the *Aracaceae* family. Most of the tropical countries coconut is a commercial crop that is used in the daily diets as a cooking oil. Coconut and coconut oil content rich in various constituent. Coconut oil is consumed in a large amount for domestic and industrial uses. Coconut oil contain 92% of saturated fatty acids and its taste is naturally sweet. Coconut oil is protect against the cardiovascular diseases and lowering the risk of arthrosclerosis. It contain also the antiviral, antibacterial, anti-inflammatory and anti-obesity effect of MCTs. According to the method of preparation coconut oil is classified as refined or unrefined and hot pressed and cold pressed oil.

Flaxseed (*Linum usitatissimum* L) belongs to *Lineaceae* family. It is locally known as *alsi*. Flaxseed is the best and richest source of omega-3 and omega-6 fatty acid, linolenic acid, polyunsaturated fatty acid (PUFA) and monounsaturated fatty acid (MUFA), soluble and insoluble fibre, phytoestrogen lignans, protein and a range of antioxidant. Flaxseed contains the many component such as oil, protein, dietary fibre, soluble polysaccharides, lignans, phenolic compounds, vitamins(A, C and E) and minerals like phosphorus, magnesium, potassium, sodium, iron, copper, manganese, zinc. The intake of flaxseed in a diet, it is beneficial in hypertension, atherosclerosis, diabetes,

cancer, arthritis, and osteoporosis, auto-immune and neurology disorders.

Peanut(*Arachis hypogaes*) belongs to *fabaceae* family. It is also known as groundnut. Peanut is a type of legume. Peanut is mainly used in domestic kitchen purposes. Peanut's by-product is groundnut oil. It is excellent source of compounds like, phenolic acids, flavonoids an phytosterols. The peanut contain phytosterols block the absorption of cholesterol from diet. It contain protein, fibres, polyphenols, antioxidants, vitamins and minerals. Peanut have diseases preventive properties. Peanut is used as oil, butter, due to high amount of fat content in it. Peanut is complete dietary source and is rich in MUFA and PUFA. The component that are found in peanut is highly digestible.

Oats(Avena sativa) is a cereal grain which are cultivated in poor soil conditions. Those soil which are unable to thrive other crops. Now a days, the intake of oats gradually increased among the people, because it contain Bglucan and total dietary fibre. The germ and the bran of oats cover with phytochemicals includes of cotrienols, phenolic compound, tocopherol and plants sterols. Oats are eaten as a weight diet control food. It is measure as high calorie food. It is also rich in vitamin E and B complex and contain the antioxidant properties.

Pearl millet (*Pennisetum typhoideum*) and locally known as Bajra in India. It cultivated in low rainfall and low soil fertility and high temperature . It is rich in iron and zinc, contain high amount of antioxidant. It is primary source of calorie intake. Bajra is a source of protein, calcium, phosphorus. It contain fairly amount of thiamine, niacin and riboflavin.

II. MATERIAL AND METHODS

A. Preparation of by-Product (Coconut Ladoo)

➤ Material

This experiment was done in the kitchen of the department of food and nutrition, BBAU, lucknow. In the preparation the material is flaxseed(20g), bajra flour(20g), peanut(20g), oats(300g), ghee(40g), desiccated coconut

ISSN No:-2456-2165

(100g) and sugar powder(60g). The materials are collected from the local provision shops near Saheed nagar colony, opposite, BBAU, Lucknow.

> Methods

Firstly take all ingredient such as flaxseed, peanut, bajra, oats and desiccated that extract from the cold pressed

coconut oil. Dry roast all the ingredient on a medium flame. Grind all the ingredient and transfer into a bowl. After add the ghee and sugar powder in bowl. Mix all the ingredient perfectly and make small ladoos with the help of palm. After the ladoos are store in air tight container.

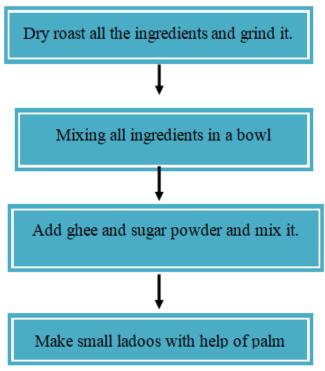


Fig 1 Flow Chart of Coconut Mix Ladoo Preparation





Fig 2 Preparation of Coconut mix ladoo.

B. Proximate Analysis of the product

> Moisture Estimation

The moisture content of sample was estimated by oven drying method. The sample of 20g were in powder from take in petri plate and dried in hot air oven at 120°C to constant weight. When the sample was cooling in desiccator, then weigh the sample again. The weight is noted for the moisture calculation.

$$\underbrace{\text{Moisture(\%)}}_{W_1} = \underbrace{\begin{array}{c} w_1 - w_2 & x \\ \hline w_1 \end{array}}_{W_1} 100$$

where,

 $w_{1=}$ Initial weight of the sample with patri plate before drying

w₂= Final weight of the sample after drying

➤ Ash Estimation

The ash of the sample was estimated in muffle furnace at 500° C for 4 hour.

> Protein Estimation

The protein of the sample was estimated by the kjeldahl method

Protein(%)= total nitrogen × 6.25

➤ Fat Estimation

The fat of the sample was estimated by the soxhlet method

where,

W₁= weight of empty flask(g)

W₂= weight of flask and extracted fat(g)

S= weight of sample

C. Morphological structure of the product

The morphological structure of the product was seen by the SEM (Scanned Electron Microscope) and EDX(Energy Dispersive X- ray) was done to identify the trace element present in the product.

D. Sensory evaluation of the product

The sensory evaluation was evaluated by hedonic rating test. There are 11 consumer panelists to fill the form of hedonic scales.

Sensory evaluation of Coconut mix ladoo

Name:

Date: ____

Attributes	9 Like extremely	8 Like very much	7 Like	6 Like slightly	5 Neither Like or dislike	4 dislike slightly	3 Dislike Moderately	2 dislike	1 Dislike extremely
Appearance									
Flavour/ Taste									
Smell/Odour									
Texture / mouth feel									

III. RESULT AND DISCUSSION

A. Proximate Analysis of the Product

Table 2 Proximate Ana	lysis of Coconut Mix Ladoo
-----------------------	----------------------------

Parameter	Values			
Moisture(%)	0.9			
Ash(%)	2.7			
Protein(g)	13			
Fat(g)	18			

In **Table 2.** shows the proximate analysis of the coconut mix ladoo, in which estimation of moisture content was 0.9%, when sample is putted under the muffle furnace the ash content of the product was 2.7 % after weigh. The protein estimation and the fat estimation was done by the kjeldalh method and soxhlet method respectively. The protein content was 13g and the fat was 18g after calculation according to the formulae.

B. SEM with EDX


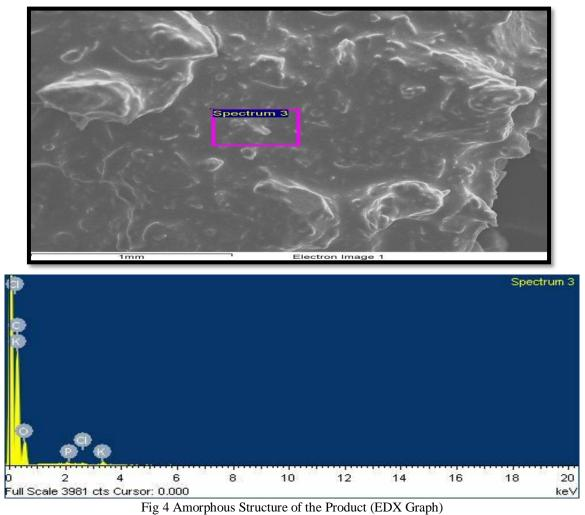


Fig 3 Amorphous Structure of the Product

The structure of the sample was amorphous not a crystalline structure that means it has no organization. The size is increased according to their magnifying power.



The element present in the sample was Cl, C, K, O, P, in which Cl has high peak.

Table	3	Sensorv	Eva	luation	of	Coconut	Mix	Ladoo	bv	Hedonic	Rating	Scale
1 4010	۰.	~~~			~	00001140		24400	~ _	1100001110		~~~~~

Sample	Appearance	Taste /flavour	Smell/ Odour	Texture and mouth feel
Coconut Mix Ladoo	9	8.7	8.9	9

-

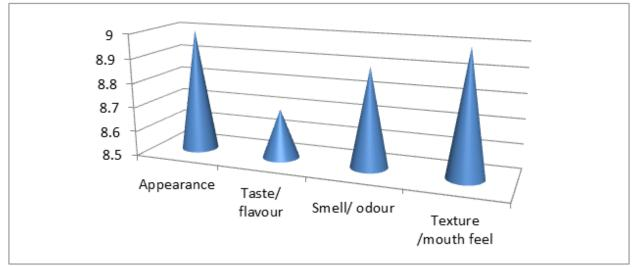


Fig 5 Sensory Profile of Coconut Mix Ladoo

In sensory evaluation **Table 3** and **Fig.5** is showing the how much like and dislike of the product. According to data the appearance of ladoo is 9, the taste of ladoo is 8.7, the smell and odour of the ladoo is 8.9 and the texture and mouth feel of the product is 9. overall acceptance was good.

IV. CONCLUSION

Coconut mix ladoo was made up of the residue (desiccated coconut) of cold pressed coconut oil with added flaxseed, oats, bajara and peanut. As we know that flaxseed have highly rich in omega 3 and 6 fatty acid and oats has highly rich in dietary fibre. The desiccated coconut was dried in sunlight and roast then stored in air tight container for 1-2 months in refrigerator. The coconut mix ladoo was rich in protein and good fat. The morphological structure of the sample was amorphous not a crystalline. The sensory evaluation of the product was done by hedonic rating test and the product was good in taste, everyone like the product.

Conflict of interest: None.

ACKNOWLEDGEMENT

I would like to thank my teacher prof. Sunita Mishra maam that she guided me very well and taught me everytime. I would like to thank to my family and friends that they help me in this research paper.

REFERENCES

- [1]. Farooqui, R., Ashlesha, P., Kabra, S.(2021). Development and Standardisation of Nutri Bar using Oats, Wheat Bran and Flax Seeds. *International Journal of Trend in Scientific Research and Development (IJTSRD)*, volume 5.
- [2]. Parikh, M., Netticadan, T., Pierce, G.N.(2018). Flaxseed: Its bioactive component and their cardiovascular benefits. *Physiol, Heart circ. Physiol*, 314: H146-H159.

- [3]. Whyte, J.L., McArthur, R., Topping, D., Nestel, P. (1992). Oat bran lowers plasma cholesterol levels in midly hypercholesterolemic men. *Journal of the American Dietetic Association*, 92(4):446-9
- [4]. Megeri, T.R., Meti, B.S., Hadmani, G., Harke, S.(2022). Development of Multigrain cookies. *International Journal of Research in Engineering and Science (IJRES)*, Volume 10, PP, 104-131.
- [5]. Alyaqoubi, S., Abdullah, A., Samudi, M., Abdullah, N., Addai, Z.R., Musa, K.H.(2015). Study of antioxidant activity and physicochemical properties of cococnut milk (*Pati Sautan*) in Malaysia. *Journal of Chemical and Pharmaceutical Research*, 7(4): 967-973.
- [6]. Chetana, R., Sukireddy, Y.R.(2018) Preparation and quality evaluation of peanut chikki incorporated with flaxseeds. *Journal of Food Science and Technology*.
- [7]. Subedi, B., Upadhaya, N.(2019). Preparation and Quality Evaluation of Flaxseed Incorporated Cereal (Oat) Bar. *Nepal. J. Food Sci. Technol. Nepal*, Vol. 11(65-68).
- [8]. Saurab, P., Mishra, S.(2022).Morphological and Antimicrobial Study of Whey Protein Concentrate Prepared by Dehydrating Milk Serum. *Asian Food Science Journal*. 21 (9):. Lucknow.
- [9]. Srivastava, T., Mishra, S.(2022). Proximate Analysis and Organoleptic Properties of therapeutic Kadha tablet for Immunity Booster. *Journal of Ayurveda and Integrated Medical Sciences*. BBAU, Lucknow.
- [10]. Sharma, L., Goyal, K., Gupta, P.(2017) To study the organoleptic properties of ladoos made from variations of Flax seeds and multigrain flour. *International Journal of Food Science and Nutrition*. Vol.2 page no.23-25.
- [11]. Ghatge, P.U., Sawate A. R., Shinde, E.M., Syed, H.M.(2020) Development and quality evaluation of flaxseed fortified nutra laddo. *The Pharma Innovation Journal*. Maharashtra, India.
- [12]. Ramicharitrar A., Badrie N., Mattfeldt-Beman M., Matsuo H., Ridley C.(2005) Consumer acceptability of muffins with flaxseed (Linum usitatissimum) *J. Food Sci.*; 70:5504–5507.