Identification and Characterization of Effects on Levels of COVID-19 and Diabetes Types using Machine Learning Approaches

Vadthe Narasimha¹, Dr. M. Dhanalakshmi²

¹ JNTUH Research Scholar, Department of Computer Science, CMR College of Engineering & Technology, Hyderabad, India ² Department of Information Technology, JNTUH, Hyderabad, India

Abstract:- Patients who have diabetes have long been around in the spotlight in the early phases of this outbreak, since expanding epidemiological statistics have shown that they're in a higher chance of acute clinical consequences of COVID-19. Whilst the worldwide pandemic proceeds to venerable, additionally, it has been evident that the interplay involving COVID-19 and Diabetes Mellitus (DM) involves intricate path physiology. Maybe not just are your COVID-19 effects more acute with DM and Metabolic Dysfunction (MD), but recent statistics additionally indicate that COVID-19 could precipitate severe metabolic complications of diabetes, like diabetic ketoacidosis and hyperglycemia. Knowing the bi-directional connections between diabetes and COVID-19 is likely to soon undoubtedly probably likely be vital to assist protect and handling folks who have diabetes or are at elevated risk of metabolic disorder. As amounts of diabetes along with also different non-communicable illnesses (NCDs) are still growing global, today greater than NCD control and prevention have to be important. In addition, it has been shown that SARS-CoV-2 vulnerability could decode type1 DM started. Significantly, the research also demonstrates possibility of COVID-19-related mortality is the independently significantly associated and with hyperglycemia in people with a type of diabetes. Comorbidity severe in-hospital deaths with COVID-19 were 3.51 (95% CI 3.16-3.90) for people with type1 DM and 2.03 (1.97-2.09) for people with type2 DM compared with people without diabetes.

Keywords:- Diabetes, COVID-19, Lungs, Deep Learning, Machine Leering. Type, Type1 and Type2 Diabetes.

I. INTRODUCTION

By January 2020," we've been confronting an unparalleled epidemic of coronavirus disorder 20-19 (COVID-19) resulting from a novel coronavirus, SARS-CoV-2, that has currently come to be an international tragedy. Statistics from the early weeks of 2020 imply that a lot of individuals who have COVID-19 possess co-morbidities that the very frequent which can be diabetes, cardiovascular disease, and hypertension.1 an important institution with even worse effects can be observed in most people with one of your comorbidities. Research has

also demonstrated that COVID-19 is connected with hyperglycemia, especially among the older with type 2 diabetes. In the perspective of several doubts with COVID-19, a school of agents in the specialist and primary maintenance have acquired a consensus document about the management of diabetes to get those in danger of supported COVID-19 for usage at both major and healthcare. The short realistic tips written via this class ended up convened virtually. The tips are derived from questions that were highlighted to become very important by clinicians, inquiries that were increased by coworkers along with societal networking marketing, and also tips directed by employing focused-literature evaluation. The clinical conclusion regarding the management of diabetes has already been intricate and in most ordinary conditions we urge clinicians to abide by instructions in the managing of individuals having diabetes. Nevertheless, the Tips supplied by our team include in this Current Tips by contemplating particular factors for the Managing of patients having diabetes along with COVID-19 disorder or at risk for metabolic disorder.

A. Diabetes

Diabetes is a serious disorder that takes place when the pancreas is no longer equipped to earn insulin or any time your system can't create decent utilization of the insulin it delivers. Insulin is a hormone created by the pancreas, which behaves as an essential to permit sugar in the foods that which we eat from the blood to the tissues of your system to create power. All crab foods have been broken down to sugar in the blood. Insulin helps glucose enter cells. Being unable to generate insulin or utilize it effortlessly contributes to elevated sugar amounts in the bloodstream (referred to as hyperglycemia). In the long term, large sugar levels are Related to harm to your own Human Body and the collapse of organs and cells.

These three types of diabetes are Type1, Type2, and Gestational. Type 1 diabetes may develop at any point, however, does occur most often in kids and teens. Whenever you've got type 1 diabetes, your own entire body produces hardly any if any insulin, so meaning you require daily insulin shots to keep blood sugar levels in check. Know much more.

Type 2 diabetes occurs more frequently in older people and accounts for approximately 90% of diabetes cases. Whenever you have type 2 diabetes, the body doesn't create decent utilization of this insulin it delivers. The basis of type 2 diabetes remedy method can be really just actually a nutritious way of life, for example, greater physical exercise and a healthful food plan. Yet, over the years many individuals who have type 2 diabetes may call for oral medication or insulin to continue to keep their blood sugar levels in check. Know much more.

Gestational Diabetes (GDM) is really just a kind of DM that is composed of elevated blood sugar while pregnant and it is connected with issues for the child and mother. People who have diabetes they are a larger chance of having a range of severe health issues. Consistently large blood sugar levels may create serious ailments involving the heart and arteries, kidneys, eyes, nerves as well as nerves. Additionally, individuals who have diabetes also have a greater chance of acquiring ailments. In nearly all high-income nations, diabetes is the main cause of cardiovascular illness, blindness, kidney failure, and lower limb amputation. Sustaining blood sugar levels, blood pressure, and cholesterol close to ordinary may help to delay or protect against cardiovascular issues. Hence individuals with diabetes want routine observation.

B. COVID-19 and Diabetes

Historical research has demonstrated that roughly 25% of individuals who traveled into a medical facility using acute COVID-19 illnesses experienced diabetes. People who have diabetes are far more prone to possess acute complications and also to perish in the herpes virus. 1 rationale is the fact that elevated blood glucose levels disrupt the immunity system and also leave it much less able to fight infections. Currently, they have been reporting that folks of almost there is no age bar graph for health problems, like type 2 diabetes, diabetes are at higher chance of acute disease from COVID-19.

According to just what exactly precisely the bureau is reporting at this moment, individuals who have type 1 or more 2 GDM may possibly be at a higher risk for acute disease from COVID-19. Due to the fact, COVID-19 can be actually really just a fresh disorder, we usually do not understand as far as we might love to concerning just how inherent health conditions raise the danger of acute disease from COVID-19. It is vital to bear in mind that individuals who have a type of diabetes may fluctuate in their era, the difficulties they will have grown, and just how very nicely they will have managed to handle their own diabetes. Individuals who currently have diabetes-related wellness issues will likely have greater impacts should they deal with COVID-19 compared to people having diabetes that are normally balanced, whichever form of diabetes they will have. People who have diabetes tend to be more inclined to possess considerable complications in COVID-19. Generally, individuals who have diabetes tend to be somewhat more inclined to possess significantly more acute complications and symptoms if contaminated with some virus.

The threat of becoming sick from COVID-19 is probably going to be much lower when your diabetes is well-managed. Having heart problems or other ailments as well as diabetes may hamper the opportunity to become ill from COVID-19, such as other viral ailments, due to the fact significantly a lot more than 1 illness helps make it tougher for the human body to resist the illness. Viral infections may also boost redness, or inside swelling, especially in people with diabetes. In Addition, this May Result from the above-target blood sugar, which inflammation can bring about much more serious complications.

II. RELATED WORK

Coronavirus disorder 19-20 brought on by acute respiratory disease, coronavirus 2 (SARS-CoV-2) was diagnosed in Wuhan, China, also it has afterward and promptly propagated into over 70 states, which include America, Spain, and Italy. SARS-CoV-2 can cause acute, even deadly lung and pneumonia collapse. On April 25, 2020, significantly more than 2,800,000 supported scenarios and 190,000 fatalities of COVID-19 are claimed globally. For an emerging specialization field healthcare facility sponsored at the Zhongnan hospital, the Leishenshan healthcare facility was placed in usage within February to give cure method for COVID-19 sufferers at Wuhan, indicating a landmark in China's struggle versus COVID-19. At Leishenshan healthcare facility, 1,880 sufferers had been diagnosed using COVID-19 between February 8, 2020, and April 1-5, 2020. One of those sufferers, 139 situations experienced a prior diagnosis of diabetes mellitus. Considering the epidemic of COVID-19, a number of research are carried out to inspect the association between diabetes and obesity COVID-19. But, their sample sizes have been relatively tiny, plus so they failed to describe if diabetes proved to be a predictor of poor medical results and greater mortality of COVID-19. Inside this analysis, we start association between diabetes because of co-morbidity and unwanted clinical classes and the effects of COVID-19 in a big sample of people in one clinic in Wuhan, China. The findings have been anticipated to notify follow-up clinical cure methods to patients using diseases along with COVID-19.

That clearly was really just a bi-directional partnership amongst Covid-19 along with the cardiovascular disease. However, on the 1 hand, diabetes is connected with a greater chance of acute Covid-19. On the flip side, new-onset diabetes along with acute metabolic disorders of diabetes, for example, diabetic ketoacidosis and also hyperosmolarity which is why incredibly substantial levels of insulin have been justified, are discovered in people using Covid-19 [8]. These indications of diabetes pose obstacles in medical direction and indicate intricate path physiology of Covid-19-relevant diabetes.

ISSN No:-2456-2165

SARS-CoV-2, herpes which creates Covid-19, binds into angiotensin-converting receptor (ACE2) receptors, that can be extracted in vital metabolic organs and cells, such as pancreatic cancer cells, including adipose tissues and also the little cut, and also the kidneys.4 therefore, it's possible that SARS-CoV-2 can trigger pleiotropic alterations of sugar that may subtract the path physiology of gestational diabetes or contribute to fresh mechanics of disorder. In addition, there are a number of precedents such as a viral reason for ketosis-prone diabetes, for example, different coronaviruses that pertain to ACE2 receptors. Better of incidence glycemia and also acute-onset diabetes to reported amongst patients using SARS coronavirus disease compared to one the people who have non-SARS pneumonia. From the research, these observations offer aid for your hypothesis of the possible diabetic genetic influence of Covid-19, over and above the best-recognized stress response related to acute disease. But perhaps the adjustments of sugar metabolism which take place with an abrupt beginning in acute Covid-19 persist or invisibly after the disease simplifies remains uncertain. How common would be that the occurrence of new-onset diabetes, obesity also can be it timeless type1 or type2 DM or some fresh sort of diabetes? Can those patients continue being at a greater danger of diabetes or diabetic ketoacidosis? If patients have pre-existing diabetes, and obesity will Covid-19 affect the inherent pathophysiology as well as also the all-natural background of this disorder? Assessing these inquiries so as to alert the prompt medical attention, follow-up, and also observation of all patients that are affected is a crucial concern [9].

To tackle those problems, a global set of diabetes investigators engaging from the CoviDIAB Pro-Ject established an international recorder of sufferers using Covid-19 relevant diabetes. The aim of the registry will be always to demonstrate precisely the degree and also phenotype of all new-onset diabetes that's characterized by hyperglycemia, supported Covid-19, an unwanted record of diabetes, plus a heritage of some usual glycated hemoglobin degree. The recorder may soon be enlarged to add people with pre-existing diabetes that pose severe acute metabolic disturbance, and might likewise be utilized to inquire into the epidemiologic capabilities and pathogenesis of all Covid-19--relevant diabetes and also to achieve hints about ideal treatment for individuals throughout and right immediately following this plan of Covid-19. Considering the exact brief background of individual disorders using SARS-CoV-2, an comprehension of how Covid-19-relevant diabetes grows, the all-natural history with this disorder, and also proper control will undoubtedly soon likely probably be useful. The research of Covid-19--relevant diabetes can also discover book mechanisms of the disorder.

Diabetes can be actually a key risk factor for the evolution of acute ailments and also a septic class because virus ailments also do occur in approximately 20% of sufferers [1]. Diabetes was known as being a primary contributor to both illness mortality and severity of middle-east Respiratory Syndrome

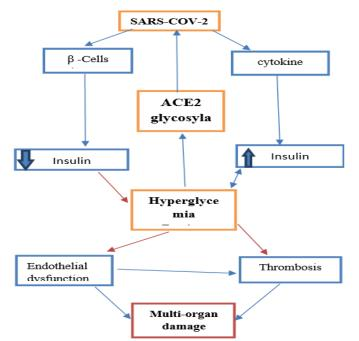
(MERScoV). Proof from epidemiological observations in areas profoundly influenced by SARS-CoV-2 and testimonials by the Centers for Disease Control and Prevention (CDC) along with other federal medical centers and physicians revealed the possibility of the fatal results from COVID-19 is left up to 50% larger in people with diabetes than in people who don't need diabetes. You can find plenty of hypotheses to spell out the greater prevalence and seriousness of COVID-19 illness in people with diabetes. Generally, individuals who have forms of diabetes have a greater chance of illness as a result of flaws in innate immunity impacting phagocytosis, neutrophil chemotaxis, and cell-mediated resistance nonetheless, the higher prevalence of diabetes at most acute instances of COVID-19 may signify the greater incidence of type 2 diabetes at elderly folks. What's more, diabetes at an elderly age is connected with cardiovascular disorder, which in turn might help explain the institution using deadly consequences of COVID-19.

You'll find two special mechanics which may play a part in COVID-19 illness [3]. To begin with, to obtain entrance to the cells, the more human SARS-CoV-2 virus hijacks the endocrine system which performs a critical part in blood pressure regulation, metabolic process, and irritation. Angiotensin-converting enzyme (ACE2) was defined as the receptor to its coronavirus spike protein [4]. ACE2 has calming impacts chiefly on irritation. COVID-19 illness lessens ACE2 expression causing cell harm, hyper irritation, and coronary collapse. Intense hyperglycemia was demonstrated to upregulate ACE2 saying on cells that could alleviate viral entry. But, continual hyperglycemia is famous for down-regulate ACE2 manifestation which makes the cells exposed to both this inflammatory and also the harmful impact of this virus. Additionally, the term ACE2 on pancreatic β cells may result in some direct impact upon β mobile functioning. Even though these findings have yet to be confirmed in people, they indicate that diabetes may possibly not merely become described as considered a risk variable for an acute kind of COVID-19 disorder but additionally that illness can cause new-onset diabetes. Possible β cell harm brought on from the virus resulting in insulin lack is closely encouraged by the monitoring of colleagues along with co-authors of those recommendations that have reported regular instances of acute diabetic ketoacidosis (DKA) in that period of hospital entrance [13]. One other essential monitoring from the co-authors from several centers in various states influenced by COVID-19 could be the enormous insulin condition in people having an acute path of this illness. To what degree COVID-19 performs an immediate part within this superior insulin immunity is uncertain. As stated by the private encounters of Co-Authors with This Personalized Look at, the Degree of insulin resistance from patients having diabetes Looks excruciating in comparison to using an Important disease due to additional Problems.

III. STUDY DESIGN

It's demonstrated that individuals having diabetes along with inadequate blood sugar management possess a definite correlation between the intensity of the disorder and also the danger of passing once they're afflicted with herpes such as the SARS-CoV[4], pandemic flu A (H1N1) [5][19], along with MERScoV[6][19]. Previous scientific tests ought to be contemplated and appreciated, as SARS-CoV," MERScoV, and also SARS-CoV-2 are typical coronavirus. It appears that diabetics have a high susceptibility to book coronavirus and greater mortality immediately soon following the disease. However, some scholars have known for far superior blood sugar control in patients with COVID-19 sufferers [7], there's little info regarding the sugar of covid-19 sufferers along with its particular own influence on diabetic disorders. Likewise, diabetes is just one of those comorbidities related to adverse effects in elderly SARS-CoV-2 sufferers.

Diabetes mellitus is serious swelling. This inflammatory method will reflect the inherent mechanics causing a high susceptibility to illness, leading to a worse prognosis for most all patients. In addition, diminished elastic immunity might cause a first delay inTh1 cell-mediated resistant stimulation following a hyper-inflammatory reaction. Diabetics afflicted with SARS-CoV-2 can cause an increased stress illness, releasing hyperglycemic hormones like glucocorticoids and catecholamines, resulting in elevated blood sugar levels and strange versions [9]. But, it's still perhaps not too evident the way immune and inflammation reactions precisely happen in such people, also if hyperglycemia or bile will change the virulence of both SARS-CoV-2, also perhaps herpes itself will probably hinder nitric oxide or blood glucose sugar handle.



It might be well worth noting the interaction between both COVID-19 and diabetes might be a reciprocal disturbance. SARS-CoV-2 could worsen present diabetes, also sometimes could even cause ordinary sufferers to own diabetes, even its own mechanics may possibly function: angiotensin-converting receptor 2(ACE2)could be your pathway which SARS-CoV-2 input into the body. It is expressed from the pancreas and also could play a part at whether the individual's insulin resistance and insulin secretion problems [10]. We assume the possible mechanism in which obesity is significantly much more susceptibility to COVID-19 possibly.

1) The immune system dysfunction is accompanied by impaired, neutrophils, macrophages, β -cells, and T-cells.

2) Decreased virus clearance.

3) Disorder of inflammatory response process.

4) Abnormal pro-inflammatory response may enhance susceptibility to cytokine storm syndrome.

5) SARS-CoV-2 may damage the pancreas.

IV. METHODOLOGY

Populace: mature dead out of COVID-19 is going to be in the analysis. There are not any limitations around the spot, sex, and age of all the patients. Intervention: The following analysis could explore comparisons of diabetes along with non-diabetes COVID-19 sufferers. Depending on if diabetes mellitus has been united, they truly have been broken into diabetes classes (course) without any diabetes classes (contrast). Sufferers who don't expire will probably be more negotiable. Effects: the key outcome is going to soon be the mortality ofCOVID-19 sufferers. Secondary results include the bloodstream sugar controller degree and inflammatory markers. All scientific research on mortality of COVID-19 is going to be the most notable research.

Additionally, Google scholar and also Baidu Scholar is going to be utilized to determine potential lacking newspapers. That isn't any time limit concerning forms of literature. To Determine additional qualified research, reference lists of pertinent books will likely probably be assessed to get a guided hunt.

Predicated around the pre-determined addition criteria, both two separate reviewers may appraise all names and abstracts to exclude newspapers that aren't thought to be pertinent. The rest of the provisions will probably likely be contained at a more examination [6-7]. Reviewers will meticulously inspect the complete text of just about every relevant informative article. The procedure for analysis investigation and exception is going to be clarified by means of a PRISMA leak graph. Distinctions in search choices will probably likely be solved via appointment, and also document within an Excel document.

Fig 1: covid-19 in people living with diabetes

ISSN No:-2456-2165

S. No	Search Terms		
#1	Coronavirus disease 2019 [MeSH Terms]		
#2	COVID-19[MeSH Terms]		
#3	#1 OR #2		
#4	Diabetes Mellitus[MeSH Terms]		
#5	Type 2 diabetes[MeSH Terms]		
#6	Type 2 diabetes		
#7	Glycuresis [MeSH Terms]		
#8	Diabetic [MeSH Terms]		
#9	Diabetes [MeSH Terms]		
#10	Diabetes[title/abstract]		
#11	Type2 diabetes[title/abstract]		
#12	OR #3 OR #4 OR #5 OR #6 OR #7 OR #8 OR #9		
	OR #10		
#13	Mortality[Mesh Term]		
#14	14 Blood glucose[Mesh Term]		
#15			
#16	Sugar, Blood		
#17	Glucose, Blood		
#18	GO TO #13 step		
#19	C-reactive protein[Mesh Term]		

#20 CRP[title/abstract]			
#21	#19 OR #20		
#22	#3 OR #12 OR #18 OR #21		
Table 1: The terms used for Search in PubMed [5]			

Table 1: The terms used for Search in PubMed [5].

Data extraction and exclusion

Two investigators screened books, pulled info, and crosschecked them. In the event there is any gap, it will soon be deducted via conversation or appointment with another party. From the procedure for literature assortment, step one will be to learn the exact name. Once minding the clearly insignificant literature, then the very next thing is really to learn the summary and the entire text to decide on if to comprise it. If needed, get in touch with the writer of this initial research via phone or email to get the cloudy but extremely information with this particular specific analysis. The material of Information extraction comprises:

1. Basic information: the first author, publication time, research location, sample size, sex ratio, age, research type;

2. Outcome indicators of concern

3. Relevant elements of bias risk assessment.

Covariate	Group 1 (<i>n</i> = 795)	Group 2 (<i>n</i> = 139)	P-value	Reference
Interlegilia & parmi	2.16 (1.50-7.34)	2 60 (1 50 7 47)	0.133	0–7
Interleukin-6, pg/mL		3.69 (1.50-7.47)	0.142	<0.05
Procalcitonin, ng/mL	0.04 (0.03–0.07)	0.05 (0.03-0.08)		
Alanine aminotransferase, U/L	23.00 (14.83–39.00)	21.00 (13.00-34.50)	0.054	9-50
Aspartate aminotransferase, U/L	21.00 (16.00-29.00)	18.00 (14.50-25.00)	<0.001	15-40
Albumin, g/L	35.95 (33.30–38.50)	35.90 (33.10–38,70)	0.880	40–55
Creatine kinase, U/L	47.00 (33.00–71.25)	49.00 (30.00–74.00)	0.817	18.0–198
Lactate dehydrogenase, U/L	197.50 (167.00–234.25)	194.00 (172.00–231.00)	0.941	125–343
Total bilirubin, μmol/L	9.10 (6.68–12.00)	9.20 (6.75–12.45)	0.420	5–21
Creatinine, µmol/L	65.90 (55.40-77.16)	66.00 (54.70-83.55)	0.545	64-104
BUN, mmol/L	4.90 (3.90-6.00)	5.20 (4.30-6.60)	0.004	2.8-7.6
Prothrombin time, s	11.40 (11.00-11.90)	11.40 (10.90-12.00)	0.784	9.4-12.5
Activated partial thromboplastin time, s	27.00 (24.20-30.40)	27.7 (24.98-30.48)	0.311	25.1-36.5
Fibrinogen, g/L	3.24 (2.58-3.99)	3.37 (2.65-4.08)	0.170	2.0-4.0
D-dimer, ng/mL	0.59 (0.27-1.42)	0.76 (0.32-1.91)	0.030	<0.50
White blood cell count, $\times 10^9/L$	5.73 (4.67-7.07)	5.68 (4.77-7.15)	0.785	3.5–9.5
Neutrophil count, $\times 10^9/L$	3.44 (2.51-4.54)	3.60 (2.51-4.86)	0.433	1.8-6.3
Lymphocyte count, $\times 10^9/L$	1.45 (1.11-1.84)	1.46 (1.10-1.81)	0.785	1.1-3.2
Monocyte count, $\times 10^9/L$	0.52 (0.41-0.67)	0.49 (0.41-0.62)	0.149	0.1–0.6
Red blood cell count, $\times 10^9/L$	4.01 (3.60-4.37)	3.94 (3.49-4.30)	0.259	4.3-5.8
Hemoglobin, g/L	122.00 (111.00-133.00)	121.00 (108.00-132.00)	0.215	130-175
Platelet count, $\times 10^9 / L$	231.00 (183.00-287.75)	205.00 (163.00-259.00)	0.004	125-350
IgM (+) of SARS-CoV-2, No. (%)	101 (38.1%)	19 (29.7%)	0.209	(-)
lgG (+) of SARS-CoV-2, No. (%)	234 (91.8%)	52 (82.5%)	0.029	(-)

Table 2: Results from Laboratory over COVID-19 patients with or without diabetes

International Journal of Innovative Science and Research Technology

ISSN No:-2456-2165

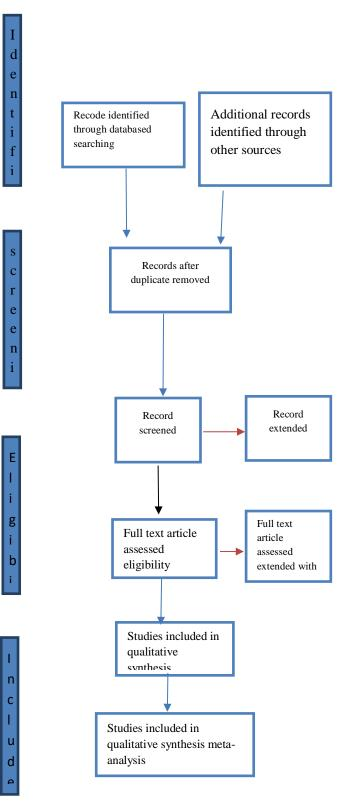


Fig 2: The Flow chart of the model.

Covariate	Group 1* (n = 795)	Group 2 [#] (n = 139)	<i>P</i> -value
Age, year	61.6 ± 14.5	64.5 ± 10.0	0.076
Sex			
Male	388 (48.8%)	66 (47.5%)	0.773
Female	407 (51.2%)	73 (52.5%)	
Comorbidity			
Cardiovascular disease	275 (34.6%)	89 (64.0%)	<0.001
Pulmonary disease	90 (11.8%)	3 (2.4%)	0.001
Malignancy	52 (6.5%)	14 (10.1%)	0.134
Nervous system disease	47 (5.9%)	12 (8.6%)	0.224
Digestive system disease	39 (4.9%)	7 (5.0%)	0.948
The highest level of severity			
Mild and general	19 (2.4%)	O (O)	0.001
Severe	739 (93.3%)	124 (89.2%)	
Critical	34 (4.3%)	15 (10.8%)	
Status of illness when admission			
Mild	286 (38.2%)	43 (30.9%)	0.150
General	211 (28.2%)	37 (26.6%)	
Severe	235 (31.4%)	53 (38.1%)	
Critical	17 (2.3%)	6 (4.3%)	
Symptoms when admitted to the hosp	oital		
Fever or Myalgia	559 (78.8%)	95 (76.6%)	0.577
Respiratory system symptoms	571 (80.5%)	104 (83.9%)	0.382
Digestive system symptoms	77 (10.9%)	13 (10.5%)	0.901
Nervous system symptoms	22 (3.1%)	5 (4.0%)	0.590
Antiviral therapy	449 (98.0%)	86 (97.7%)	0.693
Antibiotic therapy	297 (98.3%)	47 (97.9%)	0.590
The appliance of Vitamin C	106 (98.1%)	19 (100.0%)	1.000
Traditional Chinese medicine therapy	687 (99.7%)	118 (100.0%)	1.000
Anticoagulation treatment	98 (12.3%)	21 (15.1%)	0.364
Use of corticosteroid	82 (10.3%)	16 (11.5%)	0.671
Deaths	9 (1.1%)	4 (2.9%)	0.114
Follow-up days	22.4 ± 9.7	22.4 ± 9.3	0.993

*Group 1 for patients without diabetes.

#Group 2 for patients with diabetes.

Table 2: Clinical parameters and characteristics of patients.

COVID-19 is widespread throughout the Earth, creating great casualties and property losses. It's a struggle connected with most of humankind. This analysis is an all-inclusive and orderly inspection that makes an effort to review the mortality of COVID-19 among diabetes along with non-diabetes. We'll analyze the gender age, class of disorder, race, diabetes, along with also blood sugar controller degree of COVID-19 deceased sufferers. Therefore, your outlook of individuals using fresh diabetes mellitus is going to be called, and also the blood glucose sugar control needs to be fortified from the medical care therapy. Even the epidemiology of all COVID-19 prevalence, the harshness of disease, and mortality appear to get changed towards elderly people, especially people that have hypertension, diabetes, and cardiovascular illness.

ISSN No:-2456-2165

The supply of the range of fatalities from the degree of disorder severity in each class. You will find critical COVID-19 scenarios in Group 2, and also three cases in Group 1 [16]. In any case, zero deaths had been detected on the list of acute cases in Group 2 was demonstrated using either the univariate Cox regression analysis (p = 0.124) or the multivariate analysis (p = 0.256, Table 2) whilst there were still deaths from Group 1. Likewise, the Kaplan-Meier curves revealed no gap between the two groups.

> ANN and GPR MODELING

The figure below displays the suggested structure of those 2 units with numerous cases previously mentioned 65 yrs older, physicians, and parasitic whilst the input signals and also the range of fatalities whilst the outcome signal. Even the wellformulated ANN version is constructed to deal with correlation among the variety of fatalities related to era, the range of people who smoke inside the particular field, and also the range of diabetics. Even the ANN type employed the MLP structure [10]. The version topology is closely trained by conducting the algorithm for distinct architectures and comparing it to the MSE and also RMSE for its given structure. To create the very finest possible version every parameter such as for example, for instance, pre-processing methods, detection purposes, initialization processes of weights, biases, quantity of epochs, coaching, and analyzing info measurement, amount of hidden layers, along nodes are specific hidden stratum, and also training purposes have been all calibrated.

GPR can be really actually just a non-parametric kernelbased probabilistic version[11]. Not like the ANN version, GPR believes that the brand's newest input vector of this evaluation setup and instruction group is to anticipate precisely exactly what the output is worth to its brand's newest evaluation collection. This really is rather than locating the weights and biases to suit exactly the most effective admissible purposes, the version utilizes the evaluation collection [15]. GPR uses the requisite basic theory to figure out the posterior supply by calculating the earlier supply connected to the info. As a result of the page limit, We're Not introducing the mathematical frame Inside This newspaper.

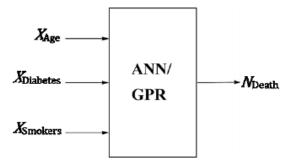
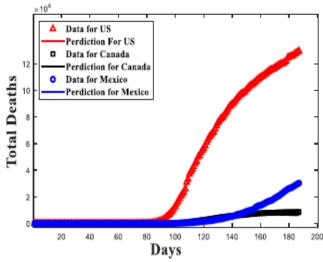
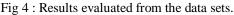


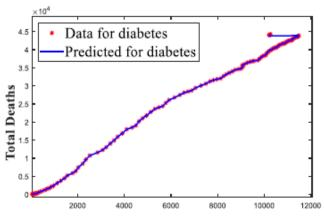
Fig 3: A general structure of ANN/GPR models

Regions	Sigm a	Basis Function	Kernel Function	Fit Metho d	Active Set Method
Europe	139.9 8	linear	Rational quadratic	Exact	Random
America	673.8 6	Constant	Squared Exponential	Exact	Random
Middle East	3.134	Pure Quadratic	rational quadratic covariance	Exact	Random

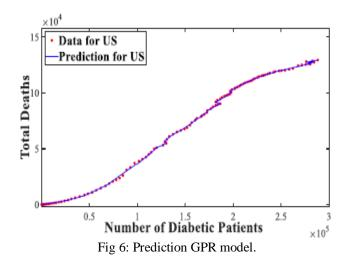
Table 3: Parameters used to develop the models







Number of Diabetic Patients Fig 5 : Number of diabetic patients Vs Deaths



The suggested units may result in the conclusion of those leaders of all these nations. To evaluate the effect of every and every variable, it has been suggested to assess the pace of modification simply by simply calculating the rise within the input signal and also the corresponding growth in the output signal. The effect may be utilized to appraise the strongest inputs comparative to both the others, consequently giving it greater relevance. Since it had been noted, our instance revealed that Age was the most powerful participation in Comparison to alcoholics and parasitic sufferers.

V. CONCLUSION

In this paper, we proposed a GPR-based version to foresee the number of fatalities because of this publication COVID-19 plus it absolutely was benchmarked towards the ANN version. The effect on the old, the range of people who smoke, and also the amount of diabetics over the climbing quantity of fatalities brought on by the highly infectious illness continues to be analyzed. The information collection is chosen from WHO, and it's freely obtainable to build most versions. Besides having an extremely intricate version, the ANN-based version couldn't be satisfied with the capacity of forecasting the behavior on account of this extreme kind of randomness contained in the statistics. Given balanced and adequate info, ANN efficacy can radically strengthen. The efficacy of ANN could be significantly improved and might possibly be concentrated in a future job. But, GPR indicates considerably enhanced performance compared to ANN. Due to this probabilistic and also nonparametric temperament of this GPR process, it might be readily modeled as well as proposed. It's discovered that GPR is significantly much more Powerful than ANN in modeling/ calling COVID-19 information.

REFERENCES

- [1]. Johns Hopkins University CORONAVIRUS RESOURCE CENTER, (https://coronavirus.jhu.edu/).
- [2]. H. Harpan, et al. ," Coronavirus disease 2019 (COVID-19): A literature review," Journal of Infection and Public Health, Volume 13, Issue 5, May 2020, Pages 667-673.
- [3]. Gosain, R., Abdou, Y., Singh, A. et al. COVID-19 and Cancer: a Comprehensive Review. CurrOncol Rep 22, 53 (2020). https://doi.org/10.1007/s11912-020-00934-7.
- [4]. M. Nicola, "Evidence based management guideline for the OVID19 pandemic - Review article, "International Journal of Surgery, Volume 77, May 2020, Pages 206-216.
- [5]. S. Tuli , et al.," Predicting the growth and trend of COVID-19 pandemic using machine learning and cloud computing, "Internet of Things, vol. 11, 2020.
- [6]. Sudha Rani U., Subhas C. (2021) Medical Imaging Analysis of Anomalies in Diabetic Nephropathy. In: Kumar A., Mozar S. (eds) ICCCE 2020. Lecture Notes in Electrical Engineering, vol 698. Springer, Singapore. https://doi.org/10.1007/978-981-15-7961-5_44.
- [7]. Marques, I.P., Madeira, M.H., Messias, A.L. *et al.* Different retinopathy phenotypes in type 2 diabetes predict retinopathy progression. *ActaDiabetol* **58**, 197–205 (2021).
- [8]. Pla, B., et al., Impact of COVID-19 Lockdown on Glycemic Control in Adults with Type 1 Diabetes Mellitus. J EndocrSoc, 2020. 4(12): p. bvaa149.
- [9]. Z. Yang, et al., "Modified SEIR and AI prediction of the epidemics trend of COVID-19 in China under public health interventions," J Thorac Dis 2020. doi: 10.21037/ jtd.2020.02.64.
- [10]. S. Ardabili, " COVID-19 Outbreak Prediction with Machine Learning," medRxiv, April 2020 (doi.org/10.1101/2020.04.17.2007009).
- [11]. R. Sujath, J. Chatterjee and A.-E. Hassanien, "A machine learning forecasting model for COVID-19 pandemic in India," Stochastic Environmental Research and Risk Assessment, 2020, vol. 34, pp. 959–972.
- [12]. COVID-19 Open Research Dataset (https://www.kaggle.com/).
- [13]. Simon Haykin, Neural Networks: A Comprehensive Foundation, Prentice Hall, 1998.
- [14]. Rasmussen, C. E. and C. K. I. Williams. Gaussian Processes for Machine Learning. MIT Press. Cambridge, Massachusetts, 2006.
- [15]. Chang, M.C., et al., Risk factors for disease progression in COVID-19 patients. BMC Infect Dis, 2020. 20(1): p. 445.
- [16]. Kavakiotis, I., et al., Machine learning and data mining methods in diabetes research. 2017. **15**: p. 104-116.

- [17]. Haider, M.B., F. Abbas, and W.J.T.A.J.o.C.R. Hafeez, A 46-year-old woman who presented with diabetic ketoacidosis and COVID-19 pneumonia with multiple pulmonary thromboemboli: a case report. 2020. 21: p. e925794-1.
- [18]. Hannah Ritchie and Max Roser (2019) "Smoking". Published online at OurWorldInData.org.
- [19]. VadtheNarasimha, Dr.M. Dhanalakshimi, "Diabetes With Co-Morbidities Of Covid19 Using Covid19 Lungs Images." 12(4): 1156-1164.
- [20]. VadtheNarasimha, Dr.M. Dhanalakshimi, ".A survey on context based medical image processing using Ml Approaches " 12(3): 0975-3583.
- [21]. Narasimha, V., B. Satyanarayana, and K. Krishnaiah, Classification of Knowledge Based Imageusing Decision Tree Algorithm. ISSN: 2277-3878, Volume-8, Issue- 1C2, May 2019.



VadtheNarasimha is a Ph.D. scholar in the Department of Computer Science and Engineering, Jawaharlal Nehru Technological University Hyderabad, Telangana, India. He did his Master of Technology from Jyothismathi Institute of Technology and Science, Telangana, India.

He participated in several conference proceedings. He is mainly investigating "a patient who suffering with diabetes along with COVID-19 effect on lungs", that is Context based image processing using machine learning approaches. Which can affect one situationally. He is working as an Assistant Professor at CMR College of Engineering & Technology.



[1] Dr. M. Dhanalakshmi is a faculty member in the Department of Information Technology at Jawaharlal Nehru Technological University Hyderabad, College of Engineering Jagityal, Telangana, India. Dr. M. Dhanalakshmi received her Ph.D. from JNTUH, Telangana, India. She has published over 20 research papers in

highly reputed International journals and Conferences. She is researching **Tongue diagnosis in Ayurveda computer-aided image processing along with several image processing analyses.** Dr. M. Dhanalakshmi is specialized in image processing in various areas. She also holds memberships with the MISTE and MIETE.